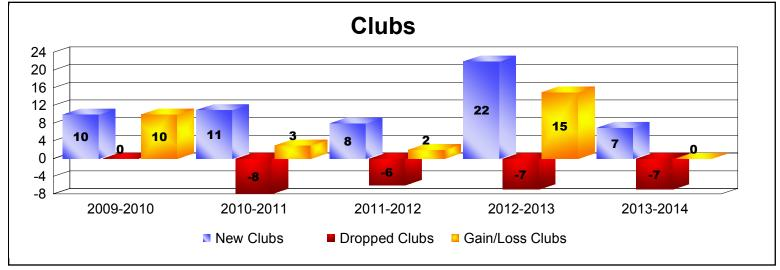
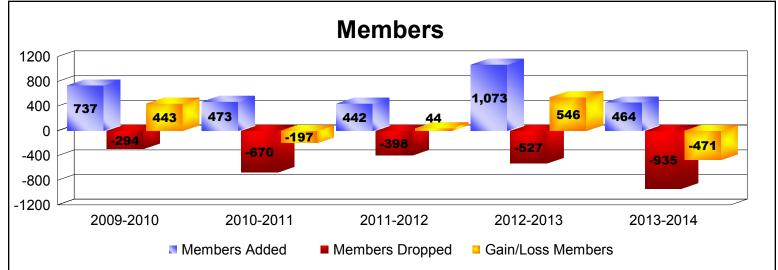
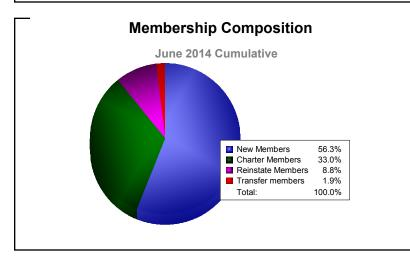
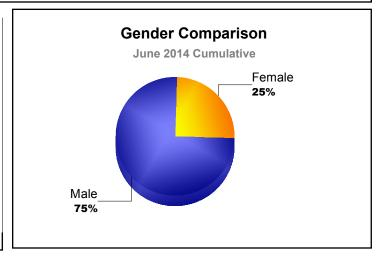
District 323 G2 As of June 2014 Cumulative

Year	New Clubs	Dropped Clubs	Gain/ Loss Clubs	New Members	Charter Members	Reinstate Members	Transfer Members	Total Member Added	Total Members Dropped	Gain/ Loss Members
2009-2010	10	0	10	471	246	17	3	737	-294	443
2010-2011	11	-8	3	152	238	83	0	473	-670	-197
2011-2012	8	-6	2	266	160	12	4	442	-398	44
2012-2013	22	-7	15	500	552	14	7	1073	-527	546
2013-2014	7	-7	0	261	153	41	9	464	-935	-471
Average	12	-6	6	330	270	33	5	638	-565	73









MBR0065 Page 1 of 1 9/2/2014 12:30:58PM